



MEDIUM MBACK +

DIFFUSE AND HOMOGENEOUS BACKLIGHT

D QUALITY CONTROL WITH CAMERA | D MACHINE VISION SYSTEM | D HIGH POWERFUL LED | D ULTRA-THIN BORDERS | D HOMOGENEOUS LIGHTING SYSTEM

POWERFUL LARGE BACKLIGHT, **HOMOGENEOUS** AND EASY TO INCORPORATE



3 VERSIONS

Besides the Standard version, there are 2 other versions:



Power customisable by the user, overdrive up to x3



Light managed by a remote controller overdrive up to x 6

The Medium MBACK+ is a backlight both powerful and very diffuse, dedicated to many machine vision applications. Thanks to the high powerful LED inside, it creates intense luminous flux, that helps cameras to see the workpieces shapes thanks to the shadow puppet effects. You can even decrease the light power when necessary. The OVERDRIVE version can offer a lighting power far higher and the EXPERT version (with no current control inside) even more. It works in continuous and strobe mode, with very short rising and falling times: 25 μ s and 15 μ s.

Equipped with very thin edges, the Medium MBACK+ uniformly illuminates from the whole useful surface, included from the edges. No hot spot to notice! The connector can be placed on any side of the Medium MBACK+, which can then be set up on any kind of conveyor belts. At the basis of the connector, 2 LED show if the product is powered and if the strobe mode is on. The Medium MBACK+ is perfectly adapted to quality control tasks, such as: presence/ absence, edge defects, material lack. It can also be used as a direct diffuse lighting solution, to inspect shiny workpieces.

The Medium MBACK+ is available in various wavelengths, and also in various dimensions. For specific sizes, that don't belong to the standard range, you can call TPL Vision for customized products.

The **STANDARD version** is very easy to use: you don't have to adjust anything, only to plug the light. The STANDARD version works in continuous and strobe mode, with rising and falling times especially short: 25 µs and 15 µs. The STANDARD version generates a high powerful light, that fits most machine vision applications. Moreover, some LED, close to the connector, show if the light is powered, and if the strobe mode is on, for a better use of the product. Besides the **STANDARD Version**, 2 other versions are available: OVERDRIVE and EXPERT.



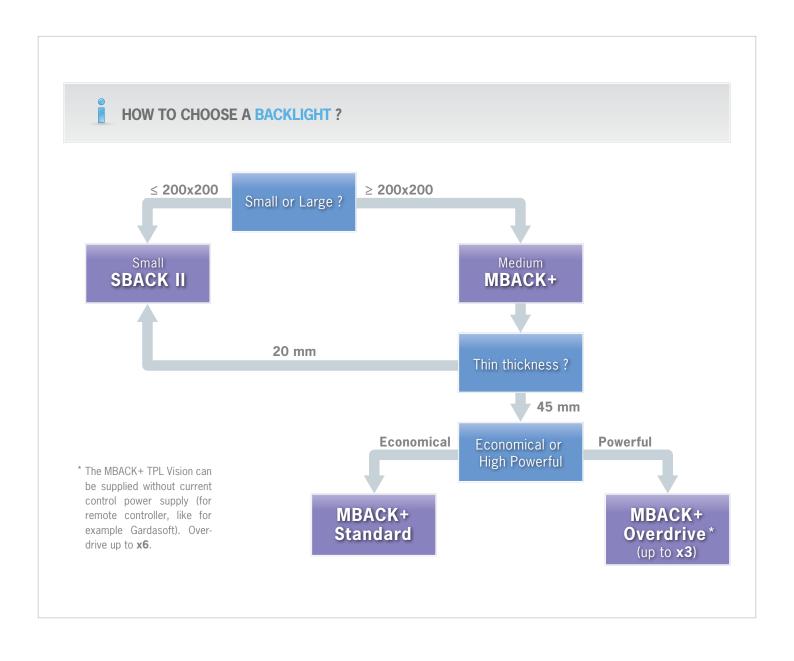
OVERDRIVE UP TO X3 WITH CURRENT CONTROL INSIDE

The OVERDRIVE version is just as easy to set and to use as the STANDARD version. Equipped with specific electronics, it gives the opportunity for users to overdrive on their own the lighting power. The OVERDRIVE version is dedicated to specialists who want to customize the luminous flux very precisely, so as to get the most reliable results.



OVERDRIVE UP TO X6 WITH YOUR OWN CONTROLLER

In the EXPERT version, the products do not have any current controller, which is very useful for users who want to work with their own controllers. In strobe mode, they can use the EXPERT lights in overdrive, so as to get a more intense lighting power. The EXPERT version definitely targets machine vision specialists, able to manage a whole vision system.



	MBA	CK+	MBACK+ EXPERT						
		E							
Power supply		24 VD0	External current controller						
Functioning mode			(not supplied)						
Strobe input		m 5 to 24V for 100% han 1V for 100% ON.	N/A						
Overdrive		0		ndard :32 Klux)	According to	power supply			
Strobe Conditions (On time, duty cycle)	No res	triction	3ms @ 10%	at max power		at max power			
Dimming		Potentiome	ter 30-100%		N,	/A			
Maximum rising time		25	μs		According to	power supply			
Maximum falling time		15	μs		According to	power supply			
Wiring	$Surface \leq 0,5m^2:$ 1 connector M12 $T\text{-Power 12A}$ 4 poles or $1 \text{ cable } 4x1,5^2$	Surface > 0,5m ² : 1 connector M12 T-Power 12A 4 poles and 1 cable 4x1,5 ²	$\begin{aligned} & \text{Surface} \leq 0,25\text{m}^2: \\ & 1 \text{ connector M12} \\ & \text{T-Power 12A} \\ & 4 \text{ poles} \\ & \textbf{or} \\ & 1 \text{ cable 4x1,5}^2 \end{aligned}$	0,25m ² < Surface < 0,88m ² : 1 connector M12 T-Power 12A 4 poles and 1 cable 4x1,5 ²	Surface ≤ 0,25m ² : 1 cable 4x1,5 ²	0,25m ² < Surface < 0,5m ² : 2 cables 4x1,5 ²			
Power supply cable(s) max length		Wire M12: 10m (not	10m	10m					
Max consumption	1,32W par 25cm ² in	peak and on average	in peak max max on average @10%)	7,8W/25cm² in peak max 0,54W/25cm² max on average (300µs@5%)					
			Optics						
Colour			White, Red, Gree	en, Blue, Infrared					
			Mechanics						
Thickness				mm					
Surface	Mini 200x200mm – Max length 1,9m – I	Max surface 0,88m² Max perimeter 4,5m	Max length 1,9m - N	Max surface 0,88m² Max perimeter 4,5m	Mini 200x200mm – Max surface 0,5m ² Max length 1,9m - Max perimeter 4,5m				
Weight			23.2 Kg/	/m² ±15%					
Body materials				d loaded ABS					
Diffuser				PMMA					
Fixing			olied) to insert in the gr	oove or 4 M3x20 scre	ws (not supplied)				
		Eı	nvironment						
Operating temperature					temperature variation:				
Storage temperature	-20° to +60°	C/80% of humidity w	thout condensation / N	No thermal shock (max	temperature variation:	10°C in 24h)			
IP protection				40					
Labels			RoHS-C	E-WEEE					

LIGHTING POWER


MBACK+	MBACK+ Overdrive
32 KLux	61 KLux

Lighting power measured on the diffusing plate – White LED colour.





RELATED PRODUCTS







	MBACK+																	
LENGTH WIDTH	200	300	400	500	600	700	800	900	1000	1100	1200	1300	1400	1500	1600	1700	1800	1900
200	✓																	
300		✓																
400			✓															
500				✓	✓	✓	✓	✓										
600					✓													
700						✓	✓	✓	✓	✓	✓							
800							✓	✓	✓	✓								
900								✓										


	MBACK+ OVERDRIVE																	
LENGTH	200	300	400	500	600	700	800	900	1000	1100	1200	1300	1400	1500	1600	1700	1800	1900
200	✓	✓	✓	✓	✓	✓	✓	✓	✓	✓	✓	✓	✓	✓	✓	✓	✓	✓
300		✓																
400			✓															
500				✓	✓	✓	~	✓										
600					✓													
700						✓	~	✓	✓	✓	✓							
800							✓	✓	✓	✓								
900								✓										

	MBACK+ EXPERT																	
LENGTH	200	300	400	500	600	700	800	900	1000	1100	1200	1300	1400	1500	1600	1700	1800	1900
200	✓	✓	✓	✓	~	✓												
300		✓	✓	✓	✓													
400			✓															
500				✓	✓	~	~	~	✓									
600					✓	✓	✓											
700						✓												

MY CONTACT EXAMPLES For particular cases, TPL Vision can develop specific lights (see images below). Standard light Special I







TPL VISION IS EXTREMELY CAREFUL ABOUT BIN SORTING IN THE SELECTION OF LEDS FOR THEIR PRODUCTS.

The human eye is particularly sensitive to color variations. Two products of the same color may appear different in the eyes of the user. However, **the maximum variation of the wavelength DOES NOT EXCEED 10 NM**.

Here are the following bandpass camera filters we recommend:

- White LEDs: no filter required
- Infrared LEDs: LP 830 (http://midopt.com/filters/lp830/)
- Red LEDs: BP 635 (http://midopt.com/filters/bp635/)
- Cyan LEDs: BP 505 (http://midopt.com/filters/bp505/)

We advise using bandpass filters from MidOpt: www.midopt.com

Features and presentations liable to modifications without prior notice. F-2 version, 2019/06 Edition

TPL VISION UK

Brenchley House - School Road - Charing - Kent TN27 0JW - UK Tel. +44 (0)1738 310 392 - contact@tpl-vision.co.uk





Other available documents:

- PDF, DWG, DXF, IGS, STEP & X Y DRAWINGS
- USER'S GUIDE

